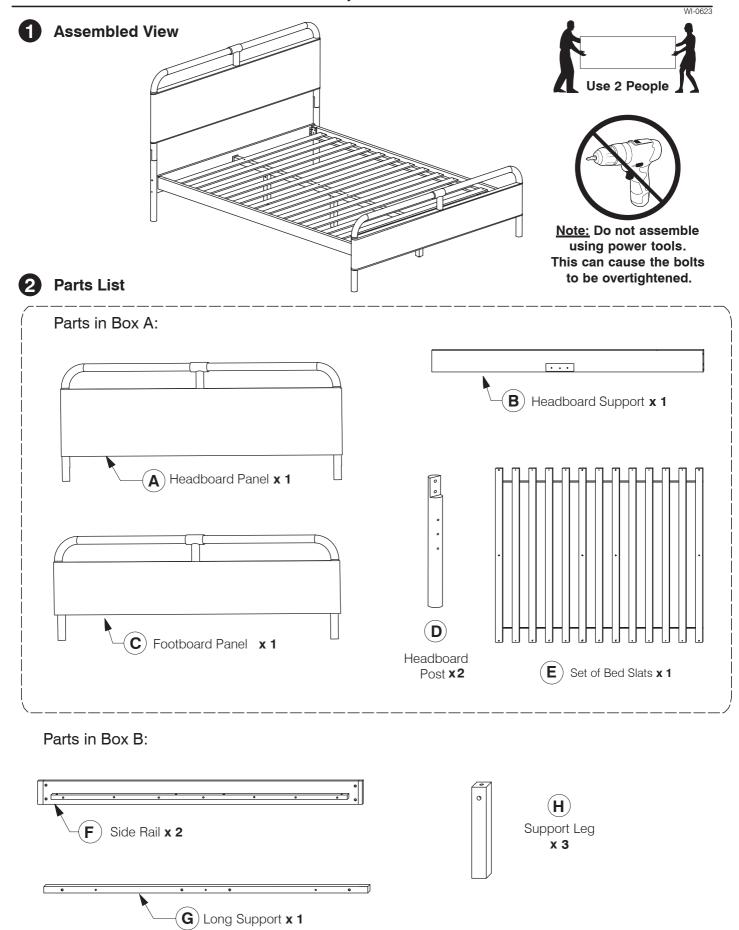
0110 Queen Bed

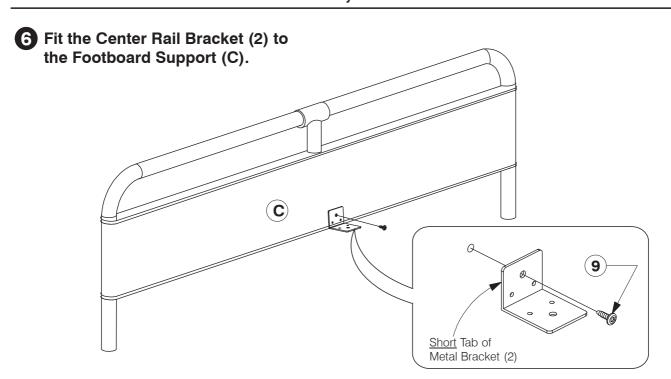
Assembly Instructions

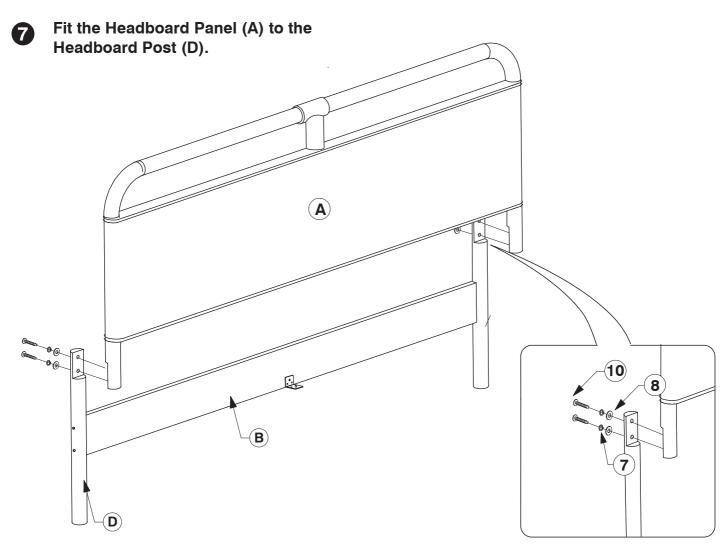


0110 Queen Bed

Assembly Instructions

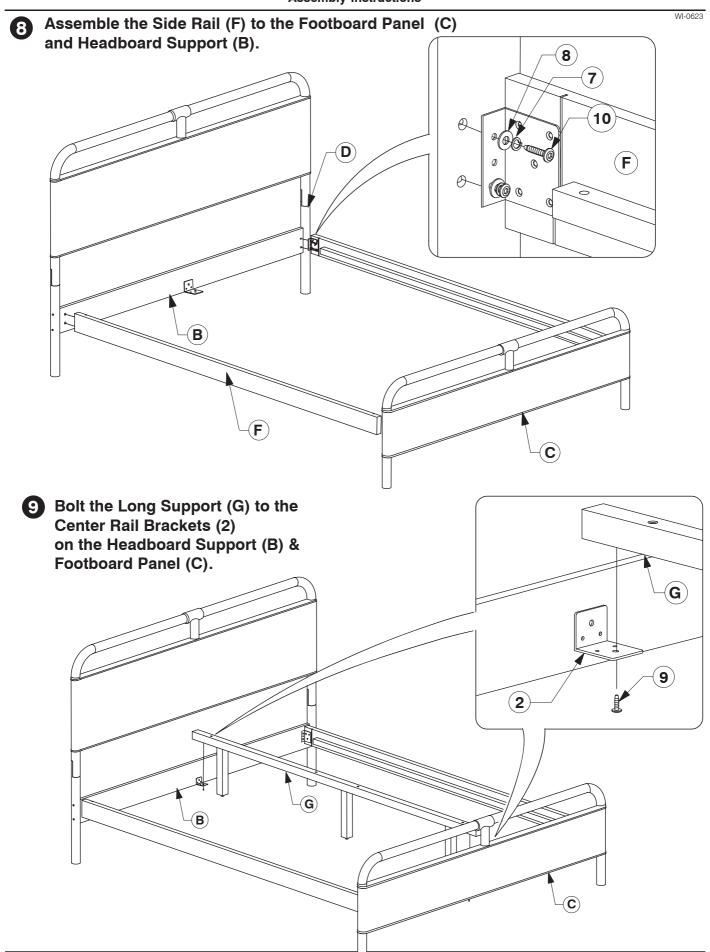
WI-0623 **Hardware List** Wood Screw Wood Dowel (3) Adjustable M4 Allen Key Center Rail (M4 x 32mm) **x 18** (10 x 40mm) **x 2** Bracket x 2 Foot x 3 x 1 0 (6) Barrel Nut (7) Spring Washer (8) Flat Washer M6 x 15mm M6 x 20mm M6 x 40mm 11 x 7 x 12 x 12 JCB x 4 JCB **x 12** JCB x 16 M6 x 90mm JCB x 7 **12**) Assembled the Support Leg (F) to the Long Support (E). Note: Extra holes on top (\mathbf{E}) 6 **5** Fit the Center Rail Bracket (2) to the Headboard Support (B). Assemble the Headboard Post (D) to the Headboard Suport (B). (**B**) D 2 (9) Short Tab of Metal Bracket (2)





0110 Queen Bed

Assembly Instructions



Page 4 of 5

0110 Queen Bed Assembly Instructions

10 Bolt & screw the Bed Slats (E) to the Side Rail (F).

WI-0623

