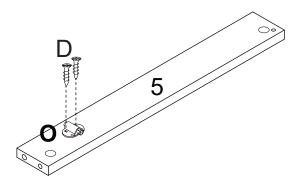


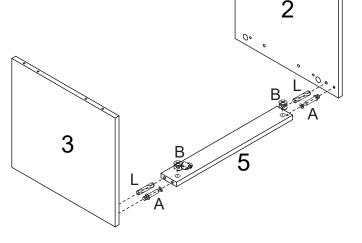
On piece 5, secure the Door rebound device (O) using screws (D). Use the pre-drilled holes for guidance.



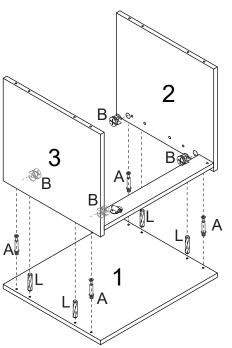
Α		6	PCS
В	*	6	PCS
С	#	8	PCS
D	******* >	6	PCS
Ш	*****	8	PCS
F		2	PCS
G	0	2	PCS
Н		1	PC
-		1	РС
7	7	8	PCS
K		6	PCS
	B C D E F G H	B	B 6 6 8 B D 6 E 8 B F P 2 C C C C C C C C C C C C C C C C C C

L		14 PCS
М	C inno	1 PC
Ν	5	2 PCS
0		1 PC
Р	·	1 PC
Q	canda o	2 PCS
R		2 PCS
S	<u></u>	1 PC
Т	Ð	4 PCS
W		4 PCS

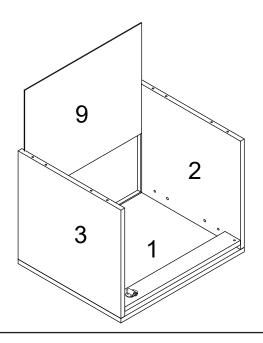
Attach piece 2 & 3 to piece 5 using wooden dowels (L), cam dowels (A) and cam locks (B).



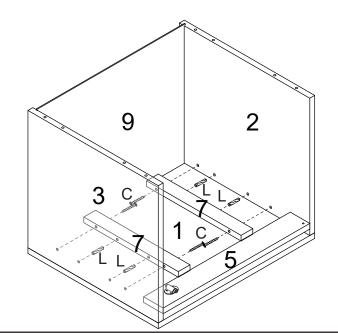
Then attach piece 1 using wooden dowels (L), cam dowels (A) and cam locks (B), tighten the cross dowels.



Slot piece 9 into the ridges.



Attach piece 7 to piece 2 & 3 using wooden dowels (L), screw (C).



Attach the handle (I) to piece 6. On piece 8, attach the plates (P) using screws (M).

