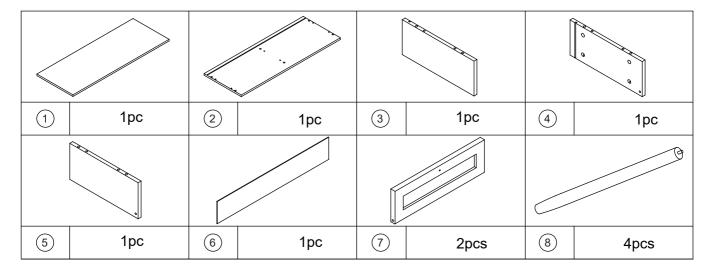
Assembly Instructions

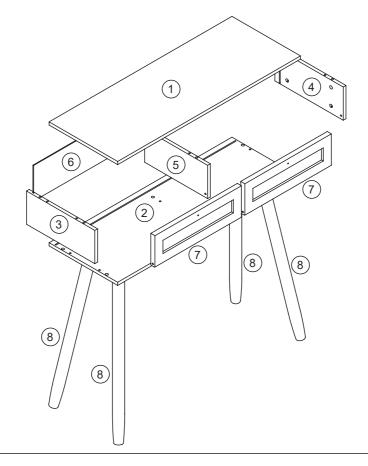
1 Hardware List

	Α	6x30mm	12pcs	02	В		12pcs	25	С	12pcs
	D		4pcs		E	M4x30mm	2pcs		F	2pcs
(X)	G	M3x14mm	1pc	(%) mmmm-	Н	M4x30mm	1pc	0	I	2pcs
	J		1pc		K		1pc			

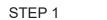
2 Parts List




3

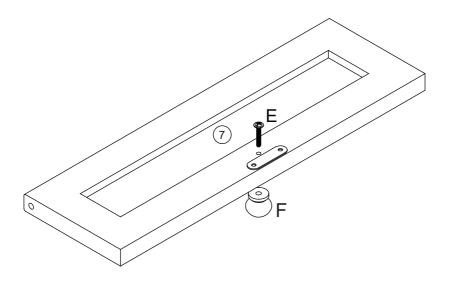


PAGE 1 OF 5



Attach handle (F) to Part (7) by securing with screw(E).





X2

