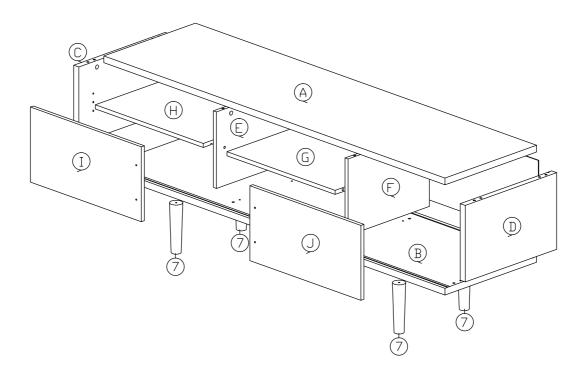
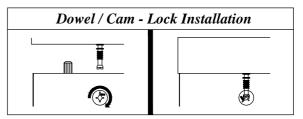


#### **Part List**



Hardware List				
No.	SHAPE	DESCRIPTION	Qty.	
1		8x25mm Wood Dowel	20Pcs	
2		15MM Titus Mini Fix	8Sets	
3		M4x50mm Screw	8Pcs	
4	000	Shelf Support	4Pcs	
5		Bar Handle 128mm M3.6x24mm Handle Screw	2Sets	

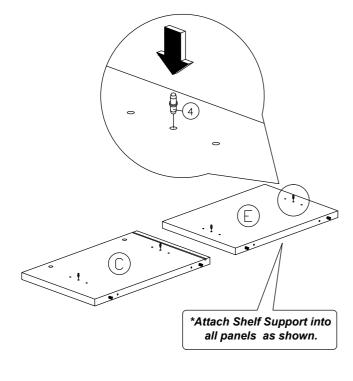
6		Nail	6Pcs
7	<b>—</b>	Wooden Leg 185mm H with M6 X 15mm Screw	4Pcs
8		15mm Minifix Cap	4Pcs
9	<b>(</b>	15mm Minifix Cap (Hole)	4Pcs

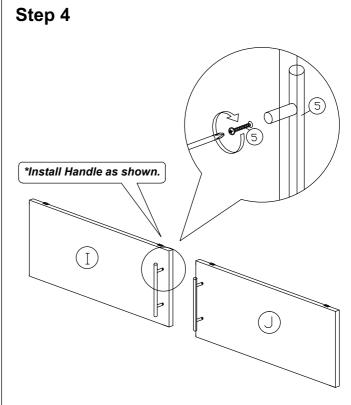


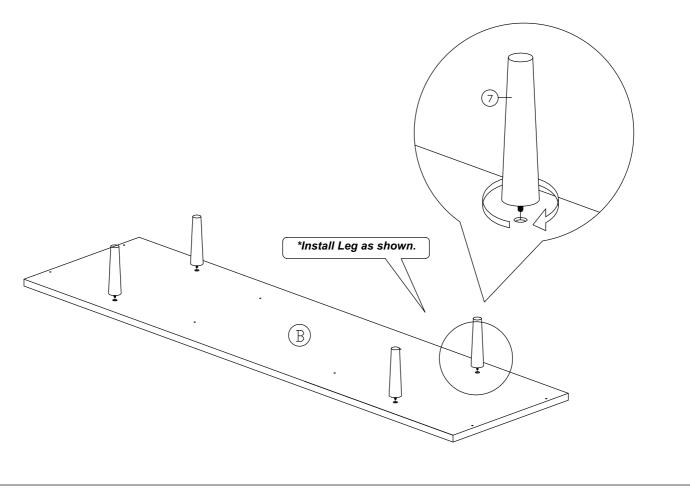
# Assembly Instruction Step 1 \*Install 20pcs Wood Dowel 8x25mm into all panels as shown. G Step 2 \*Install 8pcs Minifix Bolt into all panels as shown.

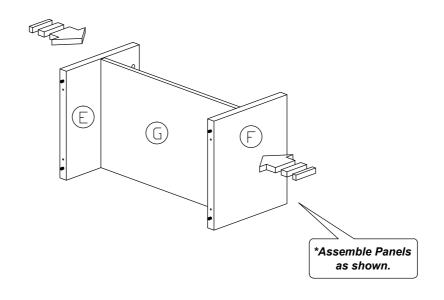
2 of 7

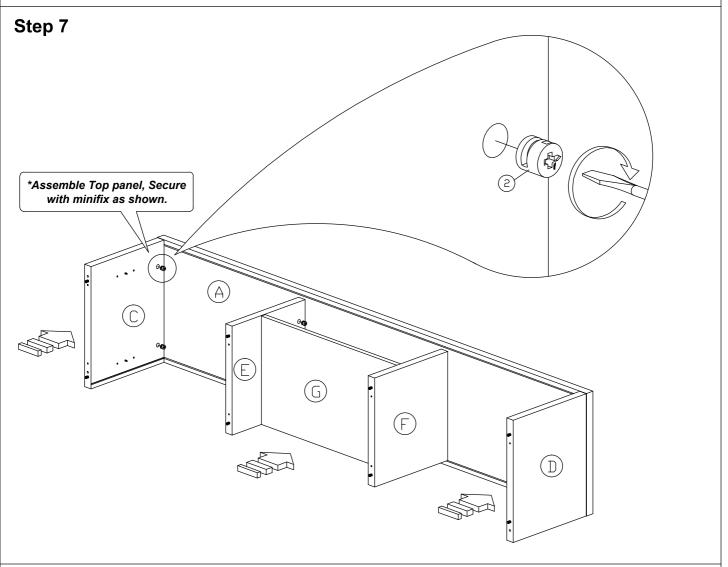
#### Step 3











#### Step 8

